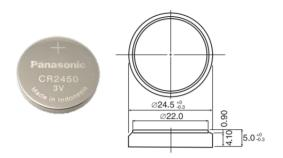


# **CR2450**

# **CR Coin-type Lithium Battery**



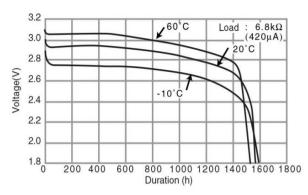
### **Features & Benefits**

- Offers high-rate pulse discharge
- Available in a range of compact sizes and capacities, from thin-type to high-capacity models
- Excellent low-temperature performance enhanced by manganese-dioxide positive pole

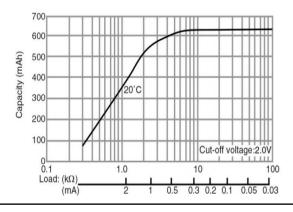
## **Applications**

Remote keyless entry, Card remote controls, memory backup, security price tags, smart transmitter tags and

### Discharge temperature characteristics



#### Capacity vs. load resistance



## **Specifications**

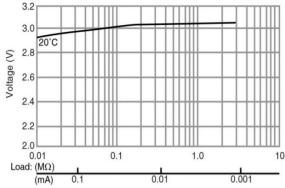
Nominal voltage		3V
Nominal capacity		620mAh
Continuous drain		0.2mA
Dimensions*1	Diameter(Max.)	24.5mm
	Height(Max.)	5.0mm
Weight*1		Approx. 6.2g
Operating temperature*2		-30°C to +85°C

# **Terminal types**

Please see the documents for the terminal and lead wire settings.

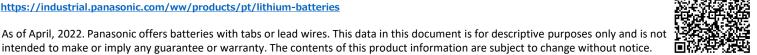
- Line up of tab terminal types(by shape)
- Line up of tab terminal types(by product number)

### Operating voltage vs. load resistance (voltage at 50% discharge depth)



### Panasonic Energy Co., Ltd.

https://industrial.panasonic.com/ww/products/pt/lithium-batteries





<sup>\*2</sup> Please consult Panasonic when anticipating usage in operating temperatures of